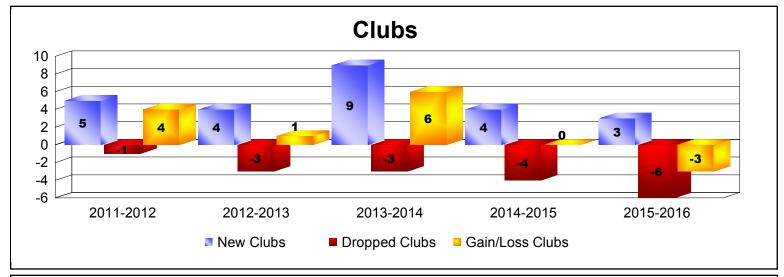
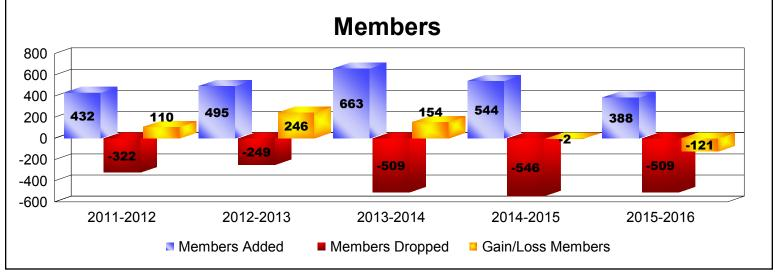
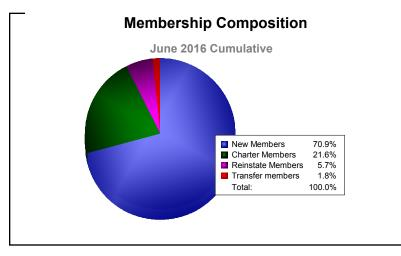
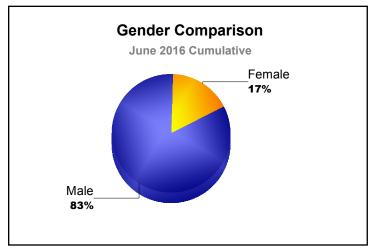
District 306 C1 As of June 2016 Cumulative

Year	New Clubs	Dropped Clubs	Gain/ Loss Clubs	New Members	Charter Members	Reinstate Members	Transfer Members	Total Member Added	Total Members Dropped	Gain/ Loss Members
2011-2012	5	-1	4	220	116	84	12	432	-322	110
2012-2013	4	-3	1	279	121	86	9	495	-249	246
2013-2014	9	-3	6	326	232	91	14	663	-509	154
2014-2015	4	-4	0	304	156	79	5	544	-546	-2
2015-2016	3	-6	-3	275	84	22	7	388	-509	-121
Average	5	-3	2	281	142	72	9	504	-427	77









MBR0065 Page 1 of 1 9/15/2016 10:44:16AM